The Black Magic of Python Wheels

Elana Hashman Two Sigma PyGotham 2018 – New York, NY

@ehashdn

Wheels/Black Magic FAQ

Q: But I'm not a witch?!

A: Sometimes the greater good requires a little sacrifice.



Topics

- Python packaging and distribution
- ELF (Executable and Linkable Format) files
- Dynamic vs. static linking

Outline

- A brief history of Python packaging and distribution
- An overview of the wheel
- Why we need native extensions
- How do native extensions even work, really?
 - What are manylinux and auditwheel for?
- How you can get involved

A Brief History of Python Packaging: Eggs

- Organically adopted (no guiding PEP)
- No standard → many incompatible implementations
- Designed to be directly importable, could include compiled Python (.pyc files)

Python Packaging Reinvented: The Wheel

- Adopted via PEP 427
- Follows the PEP 376 standard for distributions and PEP 426 standard for package metadata
- Designed for distrubution, cannot include .pyc
 files (but may include other pre-compiled resources)

Wheels "make it easier to roll out" Python

- Pure wheels
 - Only contain Python code
 - May target a specific version of Python
- Universal wheels
 - Python 2/3 compatible pure wheels
- Extension wheels
 - Allow for pip install wheel python setup.py bdist_wheel

\$ pip install --no-binary :all: cryptography

. . .

\$ sudo apt install python-dev # get Python.h

\$ pip install --no-binary :all: cryptography

\$ sudo apt install libffi-dev # get ffi.h

\$ pip install --no-binary :all: cryptography

build/temp.linux-x86_64-2.7/_openssl.c:498:10:
fatal error: openssl/opensslv.h: No such file or
directory

#include <openssl/opensslv.h>

compilation terminated.

. . .

error: command 'x86_64-linux-gnu-gcc' failed with exit status 1

\$ sudo apt install libssl-dev # get opensslv.h

\$ time pip install --no-binary :all: cryptography

Successfully installed asn1crypto-0.24.0 cffi-1.11.5 cryptography-2.3.1 enum34-1.1.6 idna-2.7 ipaddress-1.0.22 pycparser-2.19 six-1.11.0

real **Om16.369s** user Om15.823s sys Om0.627s

\$ time pip install cryptography # prebuilt binary

Successfully installed asn1crypto-0.24.0 cffi-1.11.5 cryptography-2.3.1 enum34-1.1.6 idna-2.7 ipaddress-1.0.22 pycparser-2.19 six-1.11.0

real **Om1.088s** user Om0.980s sys Om0.108s

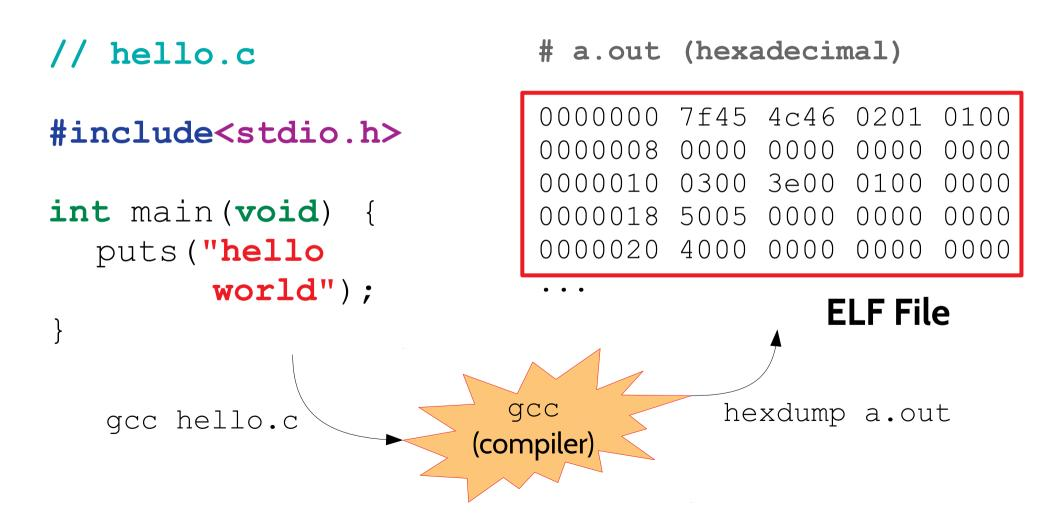
What sort of black magic is this? 😓

cryptography is a Python <u>Native Extension</u>

- Native: the code was compiled specifically for my operating system
- Extension: this library extends Python's functionality with non-Python code
- It uses CFFI: the "C Foreign Function Interface" for Python

Python code is not just Python. For Python to harness its full potential, it must be able to depend on C libraries.

C is a compiled language



\$ readelf -a a.out

ELF Header:

Magic:	7f 4	5 4c	46	02	01	01	00
	00 0	00 0	00	00	00	00	00
Class:		ELF(64				
Data:		2's	COI	nple	emer	nt,	little endian
Version:	Version: 1 (current)						
OS/ABI:	UNIX - System V						
ABI Version: 0							
Type:	DYN (Shared object file)						
Machine:	Advanced Micro Devices X86-64						

\$ readelf -a a.out

Program Headers:

. . .

Туре	Offset	VirtAddr MamGiz	PhysAddr					
	FileSiz	MemSiz	Flags Align					
INTERP	0x0000000000000238	0x000000000000238	0x000000000000238					
	0x00000000000001c	0x000000000000001c	R 0x1					
[Requesting program interpreter: /lib64/ld-linux-x86-64.so.2]								

\$ readelf -a a.out

• • •

Relocation section '.rela.plt' at offset 0x4d0 contains 1 entry:

Offset Info Type 00000200fd0 00020000007 R_X86_64_JUMP_SLO

Sym. Value Sym. Name + Addend 000000000000000 puts@GLIBC_2.2.5 + 0

\$ readelf -a a.out


• • •

Version needs section '.gnu.version_r' contains 1 entry:

Addr: 0x0000000000003f0 Offset: 0x0003f0 Link: 6 (.dynstr)

- 000000: Version: 1 File: libc.so.6 Cnt: 1
- 0x0010: Name: GLIBC_2.2.5 Flags: none Version: 2

Symbol Versions in Action



What happens when we run this?

- OS parses "magic ELF" text
- OS invokes the ELF interpreter specified by the binary
- ELF interpreter loads any required files with valid versions
- ELF interpreter relocates the program code and dependencies in memory so that it can run
- This is called dynamic linking

Q: That all sounds really complex. Couldn't I just include all the code I need in my output binary?

A: Sure! That's called *static linking*.

Q: ...then why doesn't everyone just do that??

Dynamic vs. Static Linking

- Pros: Dynamic
 - Less storage space used
 - One copy of a library= one upgrade
- Cons: Dynamic
 - Complex
 - Needs some kind of dependency management

- Cons: Static
 - More storage space used
 - May store many copies of one library
- Pros: Static
 - Simple
 - Dependencies are bundled with your programs

Conclusion: Static linking is great, but should be used sparingly.

...SO...

What if we "used it sparingly" to build Python extensions for easier distribution?

But that might not work! What if my C standard library is too old to run your binary?

...SO...

What if we made sure to statically link against symbol versions that are maximally compatible?

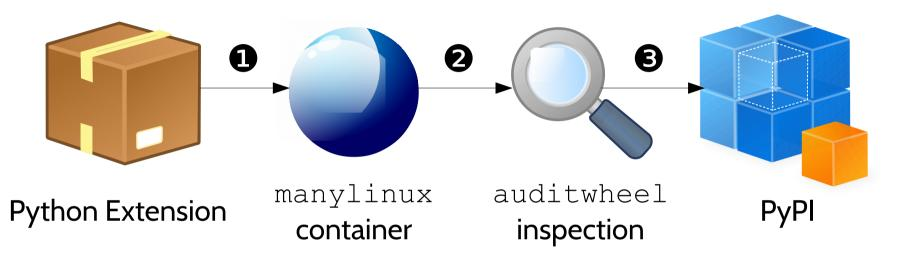
Q: How can we ship compiled Python extensions compatible with as many systems as possible?

A: Static linking (manylinux) and symbol versioning (auditwheel).

What are manylinux and auditwheel?

- PEPs 513 and 571 define a set of permitted libraries and their symbol versions
 - "Many" Linux systems are compatible with this standard
- manylinux is an ancient CentOS Docker image that implements the policy
- auditwheel is a tool to enforce the symbol policies

Wheel Builder's Pipeline



- Add your code, dependencies to the manylinux Docker image
- Inspect the built wheel with auditwheel for compliance
- Upload to PyPI!

Want in on the magic?

- Help us build wheels!
 - Feedback enthusiastically welcomed 4
- pythonwheels.com
 - See what packages already build wheels
 - Find examples for how to build yours
- github.com/pypa/python-manylinux-demo
 - Simple demo to learn wheelbuilding

Questions?

Thanks to:

Two Sigma Nelson Elhage, Paul Kehrer

Talk resources: https://hashman.ca/pygotham-2018

Image License Information

- Tree Cat Silhouette Sunset: Public Domain (CCO)
 @besshamiti https://plixs.com/photo/3297/treecat-silhouette-sunset
- Happy Halloween! (Costume Dog): Public Domain (CCO) @milkyfactory https://flic.kr/p/ArW1N9